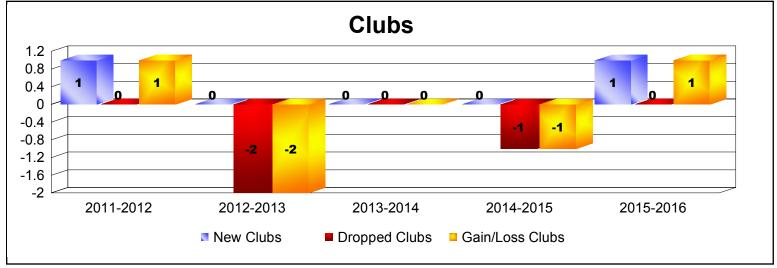
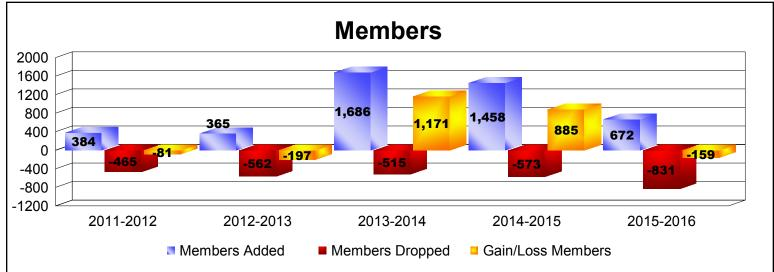
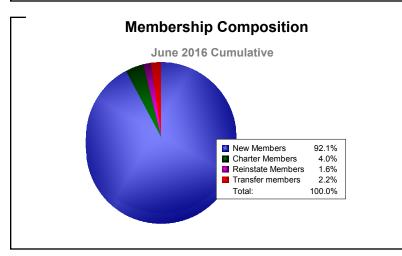
District 334 A

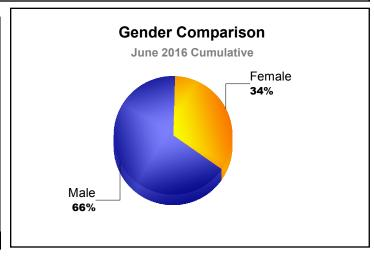
As of June 2016 Cumulative

Year	New Clubs	Dropped Clubs	Gain/ Loss Clubs	New Members	Charter Members	Reinstate Members	Transfer Members	Total Member Added	Total Members Dropped	Gain/ Loss Members
2011-2012	1	0	1	343	28	5	8	384	-465	-81
2012-2013	0	-2	-2	355	0	5	5	365	-562	-197
2013-2014	0	0	0	1669	4	7	6	1686	-515	1171
2014-2015	0	-1	-1	1451	0	4	3	1458	-573	885
2015-2016	1	0	1	619	27	11	15	672	-831	-159
Average	0	-1	0	887	12	6	7	913	-589	324









MBR0065 Page 1 of 1 9/15/2016 10:43:49AM